

CDC WEEK 45: Nov 3 - 9, 2024

Report Highlights:

- NJDOH is reporting one additional human case of West Nile Virus (WNV) in Camden County. To date, there have been 36 reported WNV cases, including seven deaths and six presumptive viremic donors (PVDs) including one that met the case definition. Ninety-two percent of WNV cases were hospitalized. An additional 6 mosquito pools tested positive for WNV since last report, for a total of 993 WNV positive pools in 2024.
- No new human or animal cases of Eastern Equine Encephalitis (EEE) or mosquito detections are reported this week. To date, there have been two human EEE cases from Atlantic and Sussex counties and four horses from Atlantic, Ocean (2), and Salem counties that tested positive for EEE. There has been a total of 17 EEE positive mosquito pools in 2024.
- No new human cases of Jamestown Canyon Virus (JCV) or mosquito detections are reported this week. To date, there has been one human case of JCV in Sussex County and detections in four mosquito pools in Cumberland and Monmouth counties.
- One additional travel-associated dengue case is reported this week, for a total of 110 travel-associated dengue cases in 2024. Cases are associated with outbreaks in several Latin American countries.
- The number of Lyme disease cases and the number of tick-related emergency department (ED) visits increased but remain slightly below average this week. The highest number of ED visits was in the Northwest region.

Human Vector-borne Disease Cases

N.J.A.C. 8:57 mandates public health reporting of communicable diseases. 2024 data reflect cases that have been approved by NJDOH and do not include cases under investigation. Due to the time needed for public health investigation, the number of tickborne diseases (except for Lyme disease) may be significantly lower than actual counts and should be interpreted with caution. Lyme disease surveillance transitioned to laboratory-based surveillance in 2022. All 2024 numbers are preliminary and subject to change. Some cases are considered "presumptive positive" and may be pending additional testing. Case counts for 2023 reflect the annual total for that year.

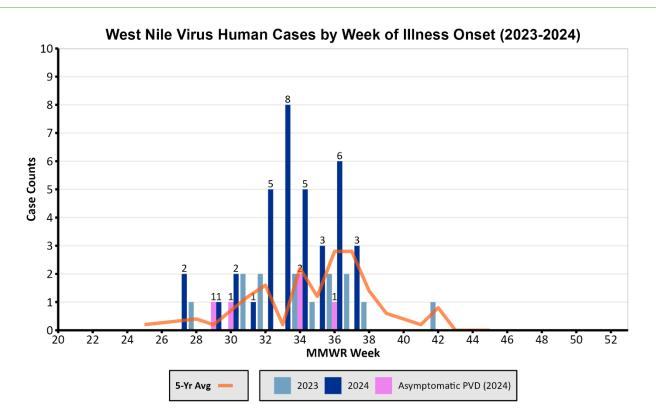
Mosquito-borne diseases			Tickborne Diseases/Conditions				
	2024	2023		2024	2023		
Chikungunya	8	13	Alpha-gal syndrome	187	360		
Dengue	110	98	Anaplasmosis	130	195		
Eastern equine encephalitis	2	-	Babesiosis	232	407		
Jamestown Canyon	1	1	Borrelia miyamotoi	12	18		
Malaria	63	102	Ehrlichiosis	75	109		
West Nile	36	14	Lyme disease	5,607	7,225		
Zika	-	-	Powassan	1	-		
			Spotted fever group rickettsioses	17	24		
			Tularemia	2	2		

Mosquito-borne Disease Activity*

*Test results may be incomplete as counties submit pools for testing on specific weekdays. Data reflects test results downloaded from JerseySurv on November 14, 2024.

West Nile Virus

- Thirty-six human cases of WNV have been reported in 2024 from Bergen (6), Burlington (2), Camden (5), Cape May, Cumberland (2), Essex (2), Hudson, Hunterdon, Mercer (2), Middlesex (3), Monmouth (4), Ocean (3), Union (2), and Warren (2) counties. There were seven deaths reported in Bergen, Camden, Cumberland, Mercer, Middlesex, Monmouth, and Ocean counties. There have been six PVDs in Bergen, Camden (2), Essex, Passaic, and Somerset counties including one that met the case definition.
- One emu tested positive for WNV in week 36 from Monmouth County. Three red-tailed hawks tested positive for WNV in week 28 in Essex and Morris counties.
- Out of 12,677 mosquito pools submitted for testing, 993 mosquito pools have tested positive for WNV this year. The most WNV positive pools have been detected in *Culex pipiens/restuans/salinarius (838), Cx. pipiens (63), and Ae. albopictus (41)* mosquitoes.
- The earliest WNV positive mosquito pools (*Cx. pipiens/restuans/salinarius*) were detected in week 18 from Gloucester County (2), considerably earlier than 2023, when WNV was initially detected in week 24 from Bergen County.



WNV Mosquito Pool Testing

	WE	EK 45	Cumula	tive Pos.	# Pools	WEEK 45	
	Positive Pools		Total* (WEEK 45)	Tested*	Vector Index	
County	2024	2023	2024 2023		2024	2024 ^t	
Bergen ^a			128	118	436	0.00	(—)
Hudson			96	81	347	0.00	(—)
Middlesex			95	67	404	0.00	(—)
Union			86	57	291	0.00	(—)
Somerset			62	65	325	0.00	(—)
Hunterdon			61	64	385	0.00	(—)
Cape May			58	27	3742	0.00	(—)
Morris			52	41	449	0.00	(—)
Passaic			51	26	285	0.00	(—)
Monmouth			47	33	552	0.00	(—)
Mercer			40	54	495	0.00	(—)
Essex			36	7	504	0.00	(—)
Gloucester			36	47	829	0.00	(—)
Sussex			33	30	462	0.00	(—)
Warren			28	29	485	0.00	(—)
Burlington			26	27	324	0.00	(—)
Atlantic			25	27	484	0.00	(—)
Camden			13	20	360	0.00	(—)
Ocean			11	20	456	0.00	(—)
Salem			7	6	623	0.00	(—)
Cumberland			2	1	439	0.00	(—)
Total	0	0	993	847	12,677	-	

WNV Vector Index, WEEK 45^t



^tVector Index is calculated based on *Ae. taeniorhynchus, An. quadrimaculatus,* and all *Culex* species caught in gravid traps only.

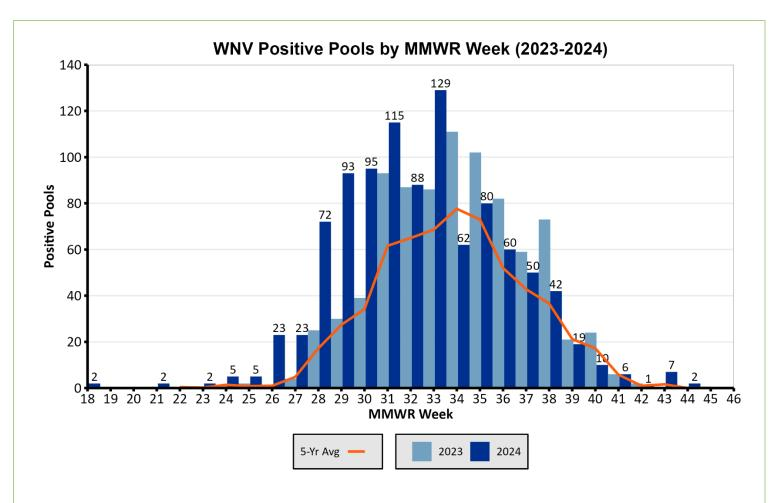
0

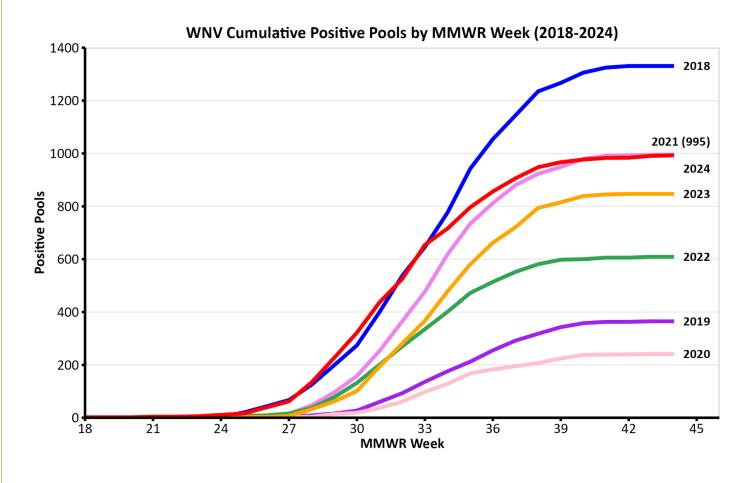
WEEK 45: Nov 5 - 11, 2023; Nov 3 - 9, 2024.

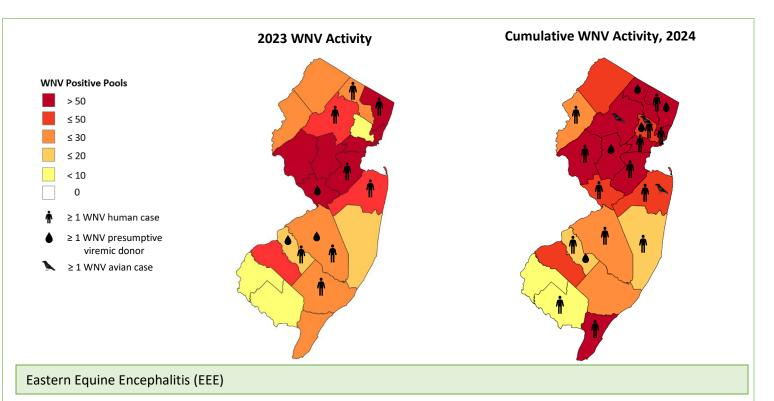
*184 mosquito pools submitted by 8 counties were collected prior to Week 20.

*If all tested pools are positive, Vector Index cannot be calculated. In these situations, the county is shown on the map with red stripes to indicate elevated activity.

^a Prior 2024 reports included results from rapid tests for Bergen County. Numbers have been amended to exclude these test results.



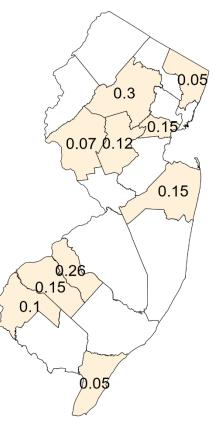




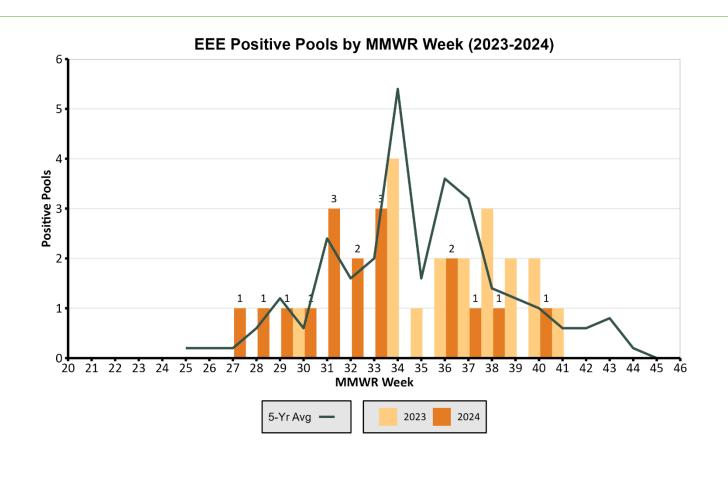
- Two human cases of EEE were reported in week 27 in Atlantic County and week 39 in Sussex County. EEE human cases were last reported in 2019 (4 cases).
- Four horses tested positive for EEE in week 31 in Atlantic County, week 33 in Ocean County (2), and in week 36 in Salem County. None of the horses were vaccinated.
- Out of 12,582 mosquito pools tested for EEE, 17 pools have tested positive in 2024. The positive pools were found in *Coquillettidia perturbans (1), Cx. restuans (1), Culiseta melanura (9), Culiseta morsitans (1), and Cx. pipiens/restuans/salinarius (5)* mosquitoes.
- The earliest EEE positive mosquito pool (*Cx. restuans*) was detected in week 27 from Cape May County.

EEE Mosquito Pool Testing								
	WEEK 45		Cumula	tive Pos.	# Pools	Cumulative		
	Positiv	e Pools	Total* (WEEK 45)		Tested	MFIR		
County	2024	2023	2024	2023	2024	2024		
Morris			4	1	449	0.30		
Cape May			2	2	3,742	0.05		
Gloucester			2		829	0.15		
Monmouth			2		552	0.15		
Union			2		291	0.15		
Bergen			1		436	0.05		
Camden			1	2	351	0.26		
Hunterdon			1	1	382	0.07		
Salem			1		623	0.10		
Somerset			1	1	325	0.12		
Atlantic				3	484			
Burlington				3	321			
Cumberland				3	439			
Essex					504			
Hudson					347			
Mercer					493			
Middlesex					398			
Ocean					454			
Passaic					285			
Sussex				2	418			
Warren					459			
Total	0	0	17	18	12,582	-		



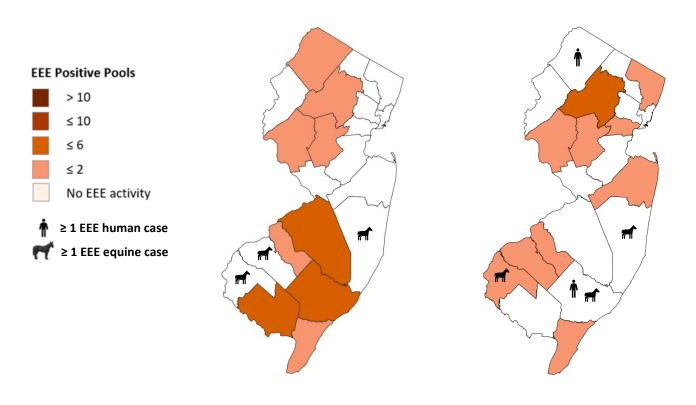


WEEK 45: Nov 5 - 11, 2023; Nov 3 - 9, 2024



2023 EEE Activity

Cumulative EEE Activity, 2024

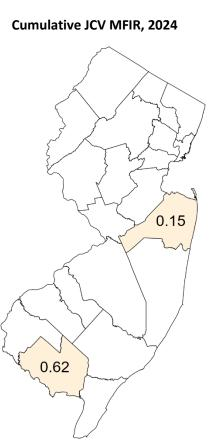


Jamestown Canyon Virus (JCV)

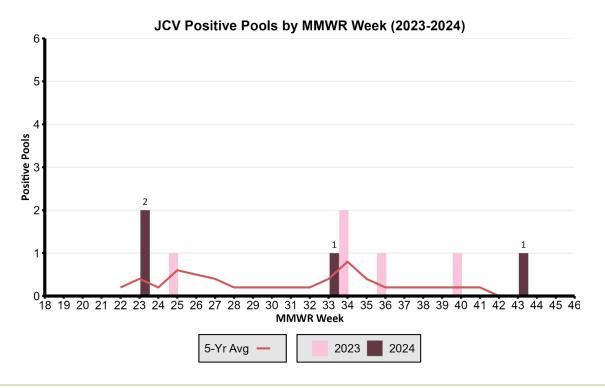
- There was one human case of JCV reported in New Jersey in 2024 in week 19 in Sussex County. In 2023, there was one human case of JCV in week 45 in Sussex County.
- Out of 12,582 mosquito pools tested for JCV, 4 pools have tested positive this year. The positive pools were found in *Ae. cantator (1), Anopheles punctipennis (1), Cx. salinarius (1),* and *Psorophora columbiae (1)* mosquitoes.
- In 2023, the first JCV positive pool was detected in week 23 from Cumberland County.

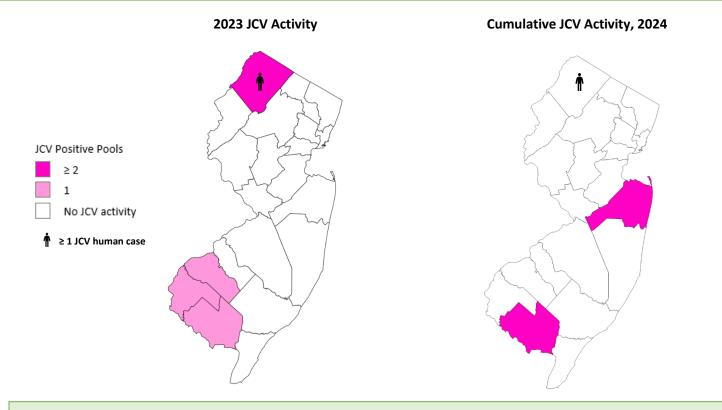
	WEEK 45 Cumulative Pos. # Pools Cumulative							
	Positive Pools			VEEK 45)	Tested	MFIR		
County	2024	2023	2024	2023	2024	2024		
Cumberland			2	1	439	0.62		
Monmouth			2		552	0.15		
Atlantic					484			
Bergen					436			
Burlington					321			
Camden					351			
Cape May					3,742			
Essex					504			
Gloucester				1	829			
Hudson					347			
Hunterdon					382			
Mercer					493			
Middlesex					398			
Morris					449			
Ocean					454			
Passaic					285			
Salem				1	623			
Somerset					325			
Sussex				2	418			
Union					291			
Warren					459			
Total	0	0	4	5	12,582	-		





WEEK 45: Nov 5 - 11, 2023; Nov 3 - 9, 2024





Other Mosquito-borne Viruses

• Mosquito pools have been tested for other arboviruses with no positive results.

Cumulative 2024 Mosquito Pool Testing (Other Viruses^a)

	SLE		LAC		CHIKV		DENV		ZIKV	
County	Pools	Pos	Pools	Pos	Pools	Pos	Pools	Pos	Pools	Pos
Atlantic	484				5		5		5	
Bergen	436		9		12		12		12	
Burlington	321		3							
Camden	351		9		5		5		5	
Cape May	3,742		217		242		242		242	
Cumberland	439									
Essex	504				3		3		3	
Gloucester	829				7		7		7	
Hudson	347									
Hunterdon	382		3		3		3		3	
Mercer	493		2		3		3		3	
Middlesex	398		6		5		5		5	
Monmouth	552									
Morris	449				6		6		6	
Ocean	454		2		1		1		1	
Passaic	285		3							
Salem	623		19							
Somerset	325									
Sussex	418		44							
Union	291									
Warren	459		26		3		3		3	
Total	12,582	-	343	-	295	-	295	-	295	-

^a St. Louis virus (SLE), La Crosse encephalitis (LAC), Chikungunya virus (CHIKV), Dengue virus (DENV), Zika Virus (ZIKV) Numbers in white columns represent number of pools tested to date in 2024 Number in green shaded columns represent positive pools in 2024

Human Dengue Virus Cases

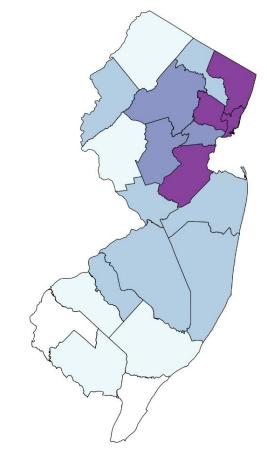
- There have been 110 cases of dengue virus reported to date in 2024, which is considerably higher than the number reported this time last year (79).
- All dengue cases are travel-associated and the high case count is driven by outbreaks in several Latin American countries. Most NJ cases reported travel to a country or US territory in Latin America or the Caribbean.

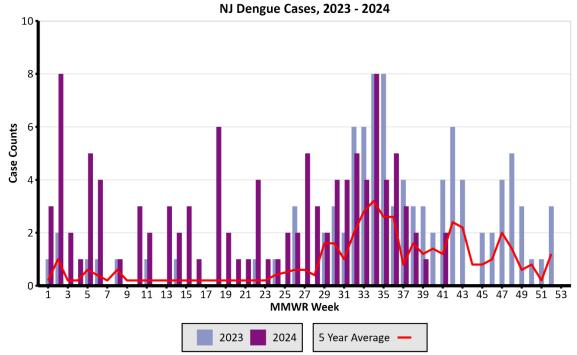
Dengue Cases

• Many of the NJ cases are concentrated in the northeast region, with most cases residing in Bergen (17), Middlesex (15), and Essex (13) counties.

0
< 3
< 6
< 9
>= 9

Travel Destination(s) of Dengue Cases					
Country/U.S. Territory of Travel	Count				
Puerto Rico	14				
Dominican Republic	12				
Mexico	10				
Colombia	9				
Guatemala	9				
India	9				
Brazil	7				
El Salvador	6				
Trinidad & Tobago	5				
Honduras	4				
U.S. Virgin Islands	4				
Ecuador	3				
Aruba	2				
Costa Rica	2				
Grenada	2				
Guyana	2				
Martinique	2				
Peru	2				
Antigua and Barbuda	1				
Cuba	1				
Indonesia	1				
Paraguay	1				
Philippines	1				
St. Vincent and the Grenadines	1				

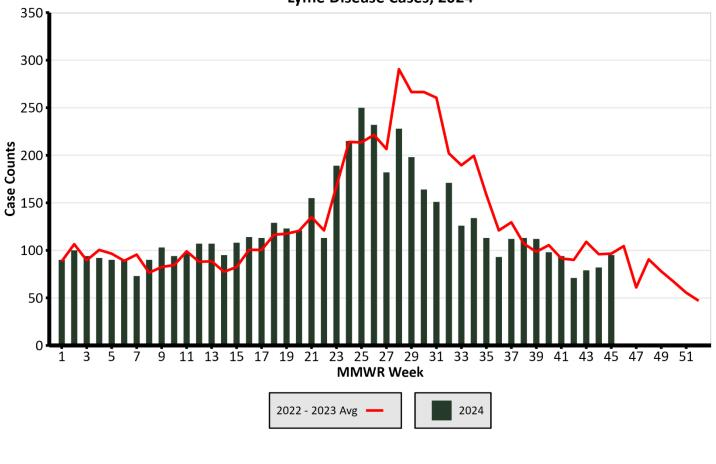




Tickborne Disease Activity

Lyme Disease

- There have been 5,607 cases of Lyme disease reported in New Jersey in 2024.
- The number of cases in Week 45 increased and remains slightly below the average number of cases reported this • week.

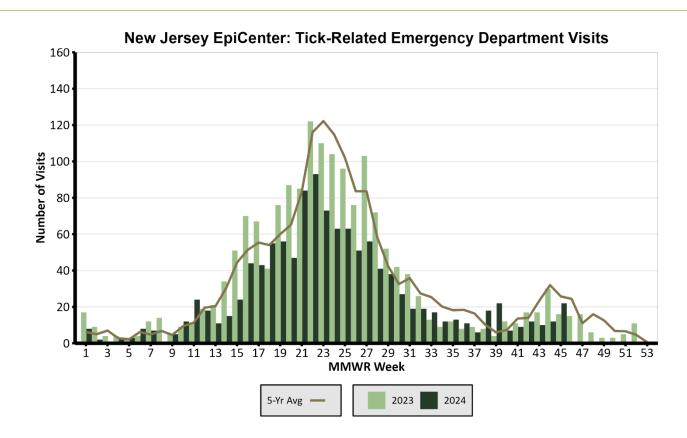


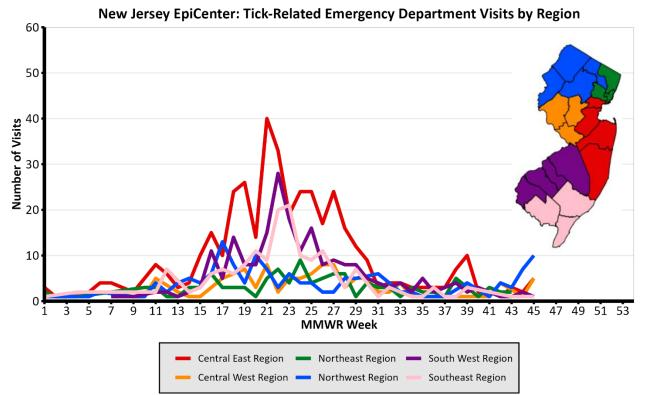
Lyme Disease Cases, 2024

Tick-related Emergency Department Visits

New Jersey's syndromic surveillance system, known as EpiCenter, receives real time Emergency Department (ED) data from 78 acute care and satellite health (99 percent reporting) facilities statewide. The system collects "chief complaint" information and limited patient registration data from existing ED computer systems. The chart below represents N.J. residents seen at emergency departments statewide with a tick-bite complaint or signs/symptoms associated with a reported tick-bite. Tickrelated ED visits occur throughout the year with peak number of visits in the summer months and a smaller peak in the fall weeks when adult *Ixodes scapularis* (blacklegged ticks) are active.

In Week 45, the number of tick-related ED visits increased but remains below the 5-year average. The highest number of visits was in the Northwest region.





For more information

- NJDOH Communicable Disease Service: <u>https://www.nj.gov/health/cd/topics/vectorborne.shtml</u>
- New Jersey Vector-borne Disease Dashboard: <u>https://dashboards.doh.nj.gov/views/public_dashboard/Intro</u>
- New Jersey Arboviral Activity Maps: <u>http://bit.ly/JerseySurv</u>
- NJDEP Office of Mosquito Control Coordination: <u>https://www.nj.gov/dep/mosquito/</u>
- NJDA Division of Animal Health: https://www.nj.gov/agriculture/divisions/ah/